SAACS Advisory Board Monthly Statistical Update

- FY 2023 YTD THROUGH FEBRUARY 2023 -

STRATEGIC PRIORITY #1: Enhanced Enforcement SERVICE REQUESTS RECEIVED

Includes requests from residents through 3-1-1.

Priority Level	1	2	3	4	5	6	7	8	9	TOTAL
Historic Average*	0	3,598	1,372	50	6,495	4,080	5,776	4,991	6,184	32,547
Actuals	0	4,686	940	79	5,325	4,344	8,304	5,178	8,997	37,853
Variance	0	1,088	(432)	29	(1,170)	264	2,528	187	2,813	5,306

COMPLIANCE (SLA) RATE

Percent of initial requests from residents that are responded to within established SLA.

Priority Level	1	2	3	4	5	6	7	8	9	TOTAL
Historic Average*	93.1%	94.4%	81.8%	55.7%	60.7%	68.6%	68.6%	88.6%	99.8%	77.5%
Actuals	0.0%	88.8%	83.0%	56.5%	45.3%	59.5%	43.9%	93.6%	99.8%	76.1%
Variance	(93.1)	(5.6)	1.2	0.8	(15.4)	(9.1)	(24.7)	5.0	0.0	(1.4)

PRIORITY 1: Calls by default are assigned priority level 1.

PRIORITY 2: Sick/ Injured, SAPD Officer Standby

PRIORITY 3: Bites (Critical), Cruelty

PRIORITY 4: Illegal Sales

PRIORITY 5: Aggressive (Critical), Bites (Non-Critical)

PRIORITY 6: Neglect, Trapped/Confined

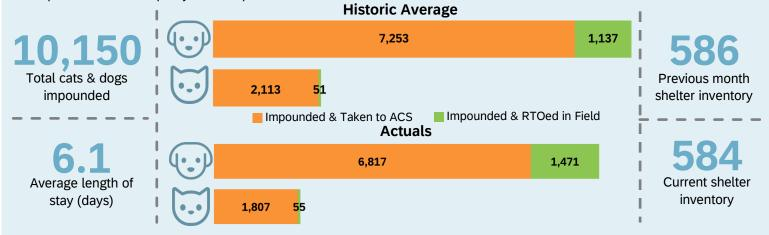
PRIORITY 7: Aggressive (Non-Critical)

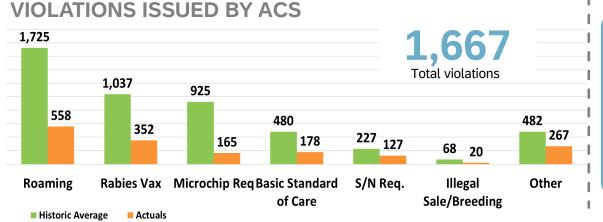
PRIORITY 8: Public Nuisance, Permits

<u>PRIORITY 9:</u> Stray/ Roaming, Customer Service Compliments / Complaints

SHELTER INTAKE

"Impounded & RTOed in Field" are pets that were impounded and immediately returned to their owner by the impounding Officer. These pets did not take up any kennel space at ACS.



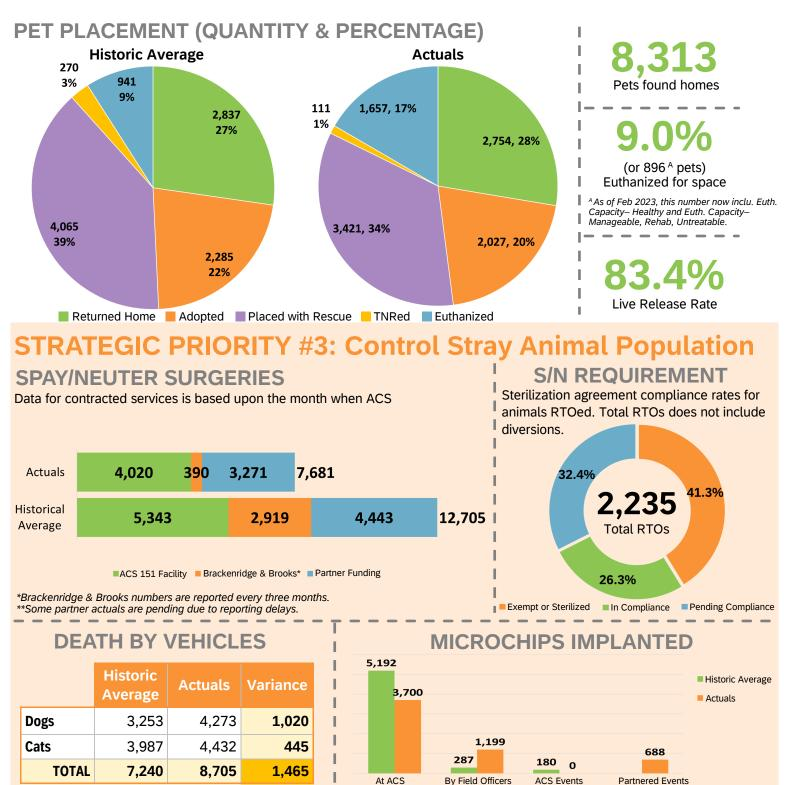


"OTHER" can include animal abandonment/ neglect, illegal tethering, aggressive/dangerous dog violation, permit violations, illegal animals, nuisance, inhumane trapping, cruelty, animal fighting, notice of violations, and more.

^{*} As of July 2022, ACS has revised it's priority level system. Historical averages have been updated to fit new definitions

^{*} Historic Average = Prior 3 Year Rolling Average

STRATEGIC PRIORITY #2: Increase Live Release Rate



STRATEGIC PRIORITY #4: Engage & Educate

	Historic Average	Actuals	Variance
Volunteer Hours	4,420	4,606	186
Media Interactions	476	1,065	589

4,670,673
Digital Outreach
408,193
Digital Engagement